

All extendas fit neatly onto the mudguard to provide extra protection for the engine (and/or radiator) from road spray/grit. This simple and cost effective accessory helps cut down on the costs of bike maintenance. Each one is moulded to fit the curvature of the front mudguard giving it a natural look and fit.

Available for virtually all models.

MUA00141: R80R/R100R not Mystic

MUA00142: F650 Funduro MUA00143: K1100LT MUA00144: R1100RS

MUA00145: R850RT/R1100RT/R1150RT

MUA00146: R850/R1100R

MUA00147: R1100S/1150 Rockster

MUA00148: R1200C MUA00149: F650ST

MUA00150: R1150GS/Adventure

MUA00151: R1150R

MUA00152: R850GS/R1100GS

MUA00153: F650CS 99-03 Single spark models only

MUA00154: K1200LT

MUA00155: Twins 1970-1984 MUA00156: R1200GS 2004-2012

MUA00157: R1200ST MUA00158: R1200RT

MUA00159: K1200S/K1300S

MUA00160: K1200R MUA00161: R1150RS MUA00162: K1200RS

MUA00163: K1200GT 2002-05

MUA00164: R1200R MUA00165: R1200S MUA00166: F800S/F800ST MUA00167: F800GS

MUA00168: F650GS twin 2008 on MUA00169: K1200GT/K1300GT

MUA00170: S1000RR MUA00171: G650GS MUA00172: F700GS

MUA00173: R1200GS LC 2013 on

MUA54240: R1200GS LC 2013 on Uber extenda MUA54240A:R1200GS LC 2013 on Uber extenda- CF

MUA54241: R1200RS LC 2014 on MUA54236: R1200RT LC 2014 on

MUA00174: F800R 2015 on MUA00179: R1200R 2011 to 2014

MUA00180: Rnine T MUA54246: F750GS MUA54247: F850GS

MUA54280: R1250RT 2018 on

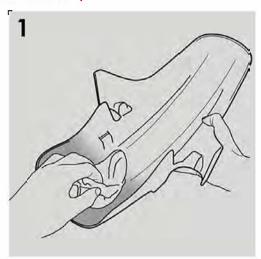
MUA54900: F900XR & S1000XR 2020 on



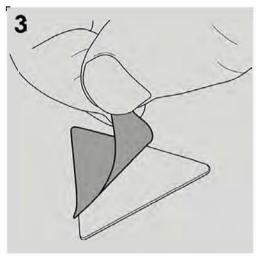


Fitment method A

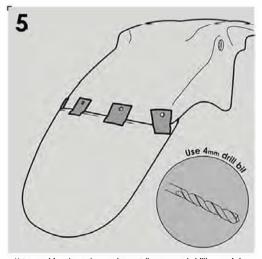
| Push-Rivet | Extenda Fenda & Hugger Extension Fitting Instructions



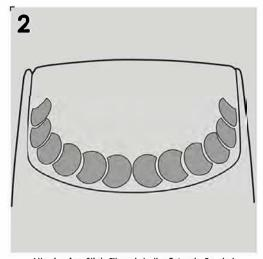
Remove mudguard from bike & clean inside.



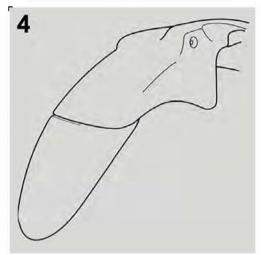
Peel backing paper from Stick-Fit pads.



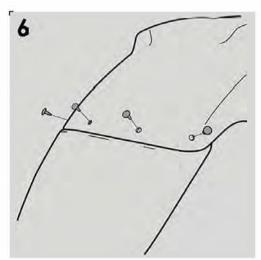
Use masking tape to mark equally spaced drilling points. Drill through the Extenda Fenda/Hugger Extension & mudguard at each point.



Attach a few Stick-Fit pads to the Extenda Fenda/ Hugger Extension in area shown to create a gasket.



Fit Extenda Fenda/Hugger Extension to mudguard.



Fit Push-Rivets provided and re-fit mudguard to bike.

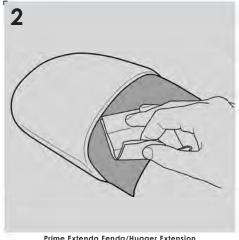


Fitment method B

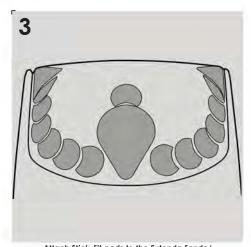
| Stick-Fit | Extenda Fenda & Hugger Extension Fitting Instructions



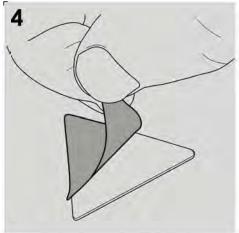
Remove mudguard from bike & clean inside.



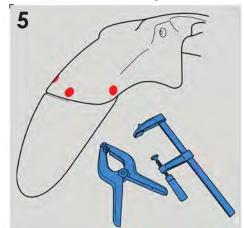
Prime Extenda Fenda/Hugger Extension in area shown with wipe supplied.



Attach Stick-Fit pads to the Extenda Fenda/ Hugger Extension using this diagram as a guide. Avoid recesses & corners in the moulding as this will effect the fit.



Peel backing paper from Stick-Fit pads.



Fit Extenda Fenda/Hugger Extension and apply pressure evenly.
Pyramid suggest using clamps as shown in Blue.
(Appling pressure on the central and outer edges is crucial).



Allow to cure for 12 hours. Re-fit mudguard to bike.