

Installation Instructions

Installation Instructions



BMW S1000 XR 2015 RADIATOR GUARD

Product Reference - 10889

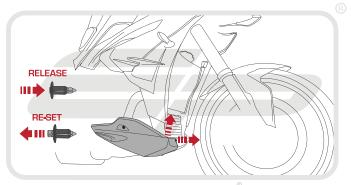
Kit Contents

- A 1 x Radiator Guard
- B 1 x Neoprene Foam





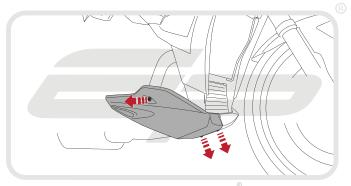






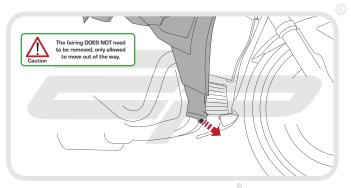






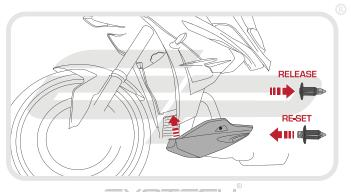






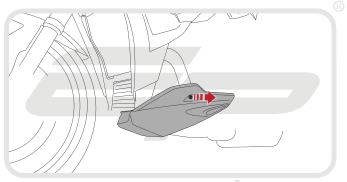








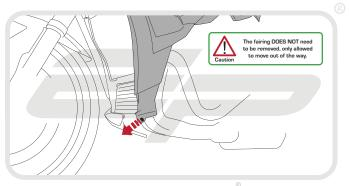




EVOTECH PERFORMANCE



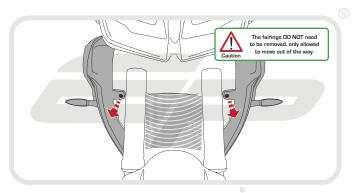






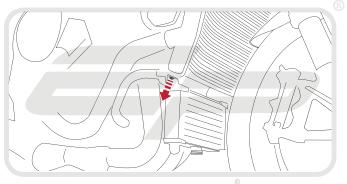
Installation Instructions







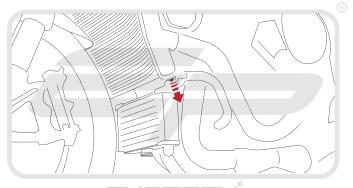






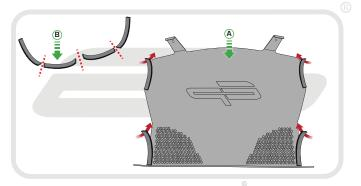




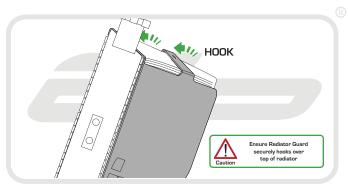








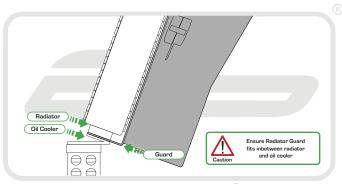






12

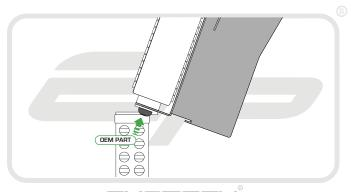








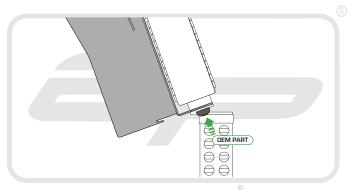




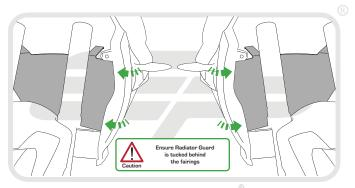
















Reverse Stages







N ESSENTIAL CHECKS 🛝



It is recommended that periodic inspections are made to ensure that dirt and debris have not become trapped between the guard and the radiator/oil cooler. Such dirt and debris would reduce the cooling efficiency of the radiator/oil cooler.

It is recommended that periodic inspections are made to ensure that all fixings are fully tightend.





www.evotech-performance.com